UNITED STATES SECURITIES AND EXCHANGE COMMISSION

Washington, D.C. 20549

FORM 8-K

CURRENT REPORT Pursuant to Section 13 OR 15(d) of The Securities Exchange Act of 1934

Date of Report (Date of earliest event reported): August 7, 2023

Context Therapeutics Inc. (Exact name of registrant as specified in its charter)

Delaware (State of other jurisdiction of incorporation)

001-40654 mmission File Number)

86-3738787 (I.R.S. Employer Identification No.)

2001 Market Street, Suite 3915, Unit#15 Philadelphia, Pennsylvania 19103 (Address of principal executive offices including zip code)

(267) 225-7416 (Registrant's telephone number, including area code)

Not Applicable rmer name or former address, if changed since last report)

eck the appropriate box below if the Form 8-K filing is intended to simultaneously satisfy the filing obligation of the registrant under any of the following provisions:						
□ Written communications pursuant to Rule 425 under the Securities Act (17 CFR 230.425)						
Soliciting material pursuant to Rule 14a-12 under the Exchange Act (17	CFR 240.14a-12)					
· · · · · · · · · · · · · · · · · · ·						
Title of each class Symbol on which registered						
Common Stock CNTX The Nasdaq Stock Market \$0.001 par value per share						
	Written communications pursuant to Rule 425 under the Securities Act of Soliciting material pursuant to Rule 14a-12 under the Exchange Act (17 Pre-commencement communications pursuant to Rule 14d-2(b) under the Pre-commencement communications pursuant to Rule 13e-4(c) under the Title of each class Common Stock	Written communications pursuant to Rule 425 under the Securities Act (17 CFR 230.425) Soliciting material pursuant to Rule 14a-12 under the Exchange Act (17 CFR 240.14a-12) Pre-commencement communications pursuant to Rule 14d-2(b) under the Exchange Act (17 CFR 240.14d-2(b)) Pre-commencement communications pursuant to Rule 13e-4(c) under the Exchange Act (17 CFR 240.13e-4(c)) Trading Trading Symbol Common Stock CNTX	Written communications pursuant to Rule 425 under the Securities Act (17 CFR 230.425) Soliciting material pursuant to Rule 14a-12 under the Exchange Act (17 CFR 240.14a-12) Pre-commencement communications pursuant to Rule 14d-2(b) under the Exchange Act (17 CFR 240.14d-2(b)) Pre-commencement communications pursuant to Rule 13e-4(c) under the Exchange Act (17 CFR 240.13e-4(c)) Trading Trading Symbol Common Stock CNTX	Written communications pursuant to Rule 425 under the Securities Act (17 CFR 230.425) Soliciting material pursuant to Rule 14a-12 under the Exchange Act (17 CFR 240.14a-12) Pre-commencement communications pursuant to Rule 14d-2(b) under the Exchange Act (17 CFR 240.14d-2(b)) Pre-commencement communications pursuant to Rule 13e-4(c) under the Exchange Act (17 CFR 240.13e-4(c)) Trading Trading Symbol On which registered Common Stock CNTX The Nasdaq Stock Market		

Indicate by check mark whether the registrant is an emerging growth company as defined in Rule 405 of the Securities Act of 1933 (§230.405 of this chapter) or Rule 12b-2 of the Securities Exchange Act of 1934 (§240.12b-2 of this chapter).

Emerging growth company \boxtimes

If an emerging growth company, indicate by check mark if the registrant has elected not to use the extended transition period for complying with any new or revised financial accounting standards provided pursuant to Section 13(a) of the Exchange Act. \Box

Item 7.01. Regulation FD Disclosure.

On August 7, 2023, the Company updated its corporate presentation for use in meetings with investors, analysts and others. A copy of the corporate presentation is filed as Exhibit 99.1 to this Current Report on Form 8-K and incorporated herein by reference.

The information in this Item 7.01, and Exhibit 99.1 attached hereto, are being furnished and shall not be deemed "filed" for the purposes of Section 18 of the Securities Exchange Act of 1934, as amended, or otherwise subject to the liabilities of that section, nor shall it be deemed incorporated by reference in any filing under the Securities Act of 1933, as amended, regardless of any general incorporation language in such filing.

Item 9.01. Exhibits.

(d) Exhibits

 Exhibit No.
 Description

 99.1
 Context Therapeutics Inc. Corporate Presentation - August 2023

 104
 Cover Page Interactive Data File (embedded within the inline XBRL document)

SIGNATURES

Pursuant to the requirements of the Securities Exchange Act of 1934, the registrant has duly caused this report to be signed on its behalf by the undersigned hereunto duly authorized.

Dated: August 7, 2023 Context Therapeutics Inc.

By: <u>/s/ Martin A. Lehr</u> Name: Martin A. Lehr Title: Chief Executive Officer



Forward Looking Statement

Except for statements of historical fact, any information contained in this presentation may be a forward-looking statement that reflects the Company's current views about future events and are subject to risks, uncertainties, assumptions and changes in circumstances that may cause events or the Company's actual activities or results to differ significantly from those expressed in any forward-looking statement. In some cases, you can identify forward-looking statements by terminology such as "may", "will", "should", "plan", "predict", "expect," "estimate," "anticipate," "intend," "goal," "strategy," "believe," "could", "would", "potential", "project", "continue" and similar expressions and variations thereof.

Forward-looking statements may include statements regarding the Company's business strategy, cash flows and funding status, potential growth opportunities, clinical development activities, the timing and results of preclinical research, clinical trials and potential regulatory approval and commercialization of product candidates.

Although the Company believes that the expectations reflected in such forward-looking statements are reasonable, the Company cannot guarantee future events, results, actions, levels of activity, performance or achievements.

These forward-looking statements are subject to a number of risks, uncertainties and assumptions, including those described under the heading "Risk Factors" in documents the Company has filed with the SEC. These forward-looking statements speak only as of the date of this presentation and the Company undertakes no obligation to revise or update any forward-looking statements to reflect events or circumstances after the date hereof.

2 Context Therapeutics Inc. - August 2023

Important Notice and Disclaimers

Certain information contained in this Presentation relates to or is based on studies, publications, surveys and other data obtained from third-party sources and the Company's own internal estimates and research. While the Company believes these third-party sources to be reliable as of the date of this Presentation, it has not independently verified, and makes no representation as to the adequacy, fairness, accuracy or completeness of, any information obtained from third-party sources. In addition, all of the market data included in this Presentation involves a number of assumptions and limitations, and there can be no guarantee as to the accuracy or reliability of such assumptions.

This presentation discusses product candidates that are under preclinical and clinical study, and which have not yet been approved for marketing by the U.S. Food and Drug Administration. No representation is made as to the safety or effectiveness of these product candidates for the use for which such product candidates are being studied. While the Company believes its internal research is reliable, such research has not been verified by any independent source. All the scientific, preclinical and clinical data presented within this presentation are – by definition prior to completion of the clinical trial and a clinical study report – preliminary in nature and subject to further quality checks including customary source data verification.

The trademarks included herein are the property of the owners thereof and are used for reference purposes only. Such use should not be construed as an endorsement of such products.

Lead Program: CTIM-76, a Claudin 6 x CD3 Bispecific Antibody

Opportunity	 Claudin 6 (CLDN6) is a tumor-specific protein that is present at high surface density across many adult cancers¹ CLDN6 is expressed at very low levels or absent in normal adult tissue
Challenge	 CLDN6 antigen is conformationally dependent, which limits access to antibody-antigen binding and antibody development The CLDN6 antigen binding region is highly conserved with CLDN3, CLDN4, and CLDN9, which increases the risk of off-target binding and potential side effects associated with CLDN3 (pancreas), CLDN4 (kidney, pancreas), and CLDN9 (ear, gut)
Target Validation	 TORL's TORL-1-23 ADC and BioNTech's BNT211 CAR-T cell therapy establishes Proof of Concept^{2,3}: Efficacy: TORL-1-23 demonstrated 75% ORR (3/4 pts) at 2.4 mg/kg; BNT211 demonstrated 75% ORR (6/8 pts) at DL2 Safety: TORL-1-23 exhibited MMAE-related toxicities; BNT211 exhibited CRS that was adequately managed with anti-IL6


CTIM-76 Claudin 6 x CD3 bispecific antibody

- Selective for CLDN6: limited off-target effects
- Potent: effective CLDN6-positive tumor killing at low doses
- Wide therapeutic window: decreased risk of dangerous immune response
- IND Filing: on track for Q1 2024

DL2 = dose level 2; CRS = cytokine release syndrome
1 Faber MS, et al. Bispecific claudin-6 x CD3 antibodies AACR Annual Meeting; 2021; Virtual. Abstract 1860
2 Sahin U, et al. TORL1-23: Initial results of a dose finding Phase 1 study, ASCO Annual Meeting; 2023; Chicago, IL. Abstract 2518
3 Haanen JB, et al. BNT211: A Phase I trial. ASCO Annual Meeting; 2023; Chicago, IL. Abstract 2518

Claudin-targeted Therapeutics are Gaining Momentum

\$263 million raised in 2023 for early-stage programs from TORL and Alentis





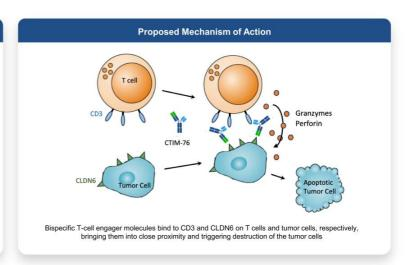
4 Context Therapeutics Inc. - August 2023

Selected information presented is for illustrative purposes only

CTIM-76 Structure and Mechanism of Action

CTIM-76: Bispecific T Cell Engager

- Humanized CLDN6 and CD3 binding domains
- Half-life extended via Fc domain
- Silenced Fc domain reduces FcγR binding
- Ease of manufacturing; high purity and low aggregation



5 Context Therapeutics Inc. - August 2023

Bispecific Antibody T Cell Engagers (bsAb TCE) in Solid Tumors

2nd generation assets are addressing toxicity and dosing challenges associated with 1st generation products

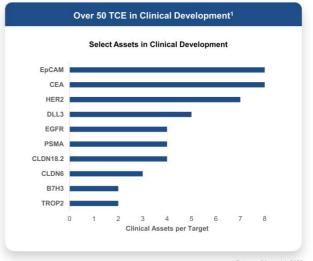
Innovation Driving Clinical Success

Limitations of 1st generation bsAb TCE:

- 1) Poor pharmacokinetics, continuous dosing
- 2) Cytokine release syndrome (CRS)
- 3) On-target/off-tumor toxicity

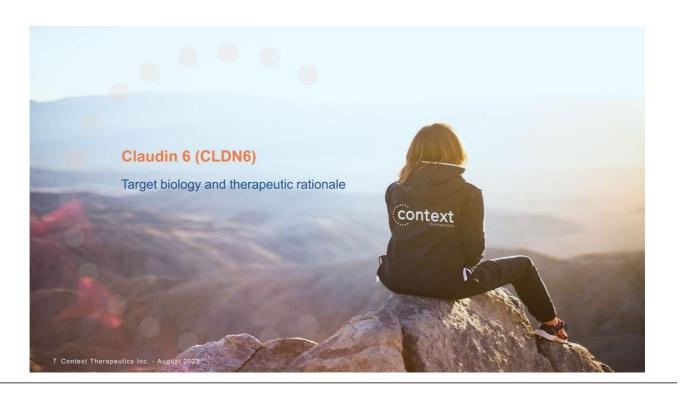
Advantages of 2nd generation bsAb TCE:

- 1) Potential for dosing every 1-3 weeks
- 2) Improved TCE engineering to mitigate CRS
- 3) Better target selection and/or enhanced avidity



6 Context Therapeutics Inc. - August 2023

1 Data as of August 1, 2023

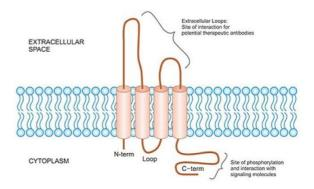


CLDN6 is an Oncofetal Protein

Oncofetal proteins are considered favorable candidates for immunotherapy

Oncofetal Characteristics of CLDN6

- Normally present at higher levels during embryonic development
- Turned off or have low levels of expression in adult tissues
- Increased expression known to occur in some tumor cells, including non-small cell lung cancer (NSCLC), ovarian, and testicular



8 Context Therapeutics Inc. - August 2023 Huan, Mol Med Reports, 2021

CLDN6 Has the Potential to Reach a Large Patient Population

~62,500 patients per year in the US only in Relapse/Refractory Setting

Initial indications of interest based on:

- · CLDN6 prevalence
- · Patient population size
- Observed clinical responses
- Eligibility for Orphan Designation

Selected Cancer indications	Incidence	R/R Incidence	CLDN6 Positive	Patient Population Based on R/R Incidence
Testicular	9,910	400	95% ¹	380
Ovarian	19,900	12,800	54-55%1,2	6,982
Non-Small Cell Lung	201,229	110,653	6-50%3,4,5	35,221
Gastric	26,380	11,090	13-55%8,9	3,771
Malignant Rhabdoid	50	500	29-44%1,2,6,7	183
Breast	290,600	43,800	2-41%1,10,11	9,417
Endometrial	65,900	12,500	20-31%1,12,13	3,188
Glioma	19,000	10,000	21%8	2,100
Bladder	81,180	17,100	2-8%1.13	855
Small Cell Lung	35,511	19,527	2%1	391

¹ Reinhard, Science, 2020; 2 Wang, Diagn Pathol., 2013; 3 Gao, Oncol Lett., 2013; 4 Kohmoto, Gastric Cancer, 2020; 5 Lin, Diagn Pathol., 2013; 6 Micke, Intl J Cancer, 2014; 7 Soini, Pol J Path, 2022; 8 Antonelli, Brain Pathol., 2011; 9 Sullivan, Am J Surg Pathol., 2012; 10 Jia, Intl J Clin Exp Pathol., 2019; 11 Yafang, J Breast Cancer, 2011; 12 Kojima, Cancers, 2020; 13 Ushiku, Histopath., 2012 Incidences based on public setimates; Relapsed/ferfactory (RPI) or last-line patient population approximated by annual mortality; CLDN6 target prevalence is based on IHC or RNAseq from published reports. Patient population derived from midpoint of CLDN6 positive population multiplied by R/R incident population.

⁹ Context Therapeutics Inc. - August 2023

CLDN6 is Selectively Expressed on Cancer Cells

Cancer Tissue CA1 CA2 CA3

(CA1) testicular cancer, (CA2) ovarian cancer, and (CA3) lung cancer

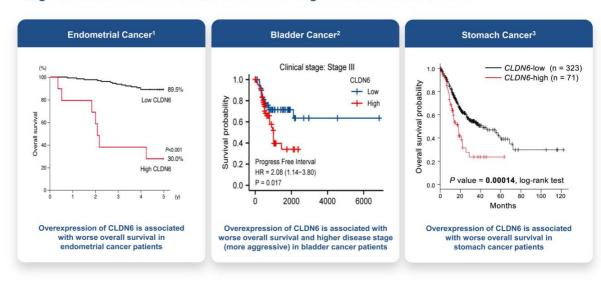
Normal Tissue a b c m n o o o d e f p p q r g h l s t u j k l v w w

(a) adrenal gland, (b) fallopian tube, (c) kidney, (d) liver, (e) thyroid, (f) prostate, (g) esophagus, (h) stomach, (i) colon, (j) cerebrum (k) cerebellum, (l) spinal cord. (m) thymus, (n) spleen, (o) bone marrow, (p) pancreas, (q) skin, (r) bladder, (s) placenta, (t) heart muscle, (u) striated muscle, (v) testis, (w) ovary, (x) lung

10 Context Therapeutics Inc. - August 2023

Reinhard, Science, 2020

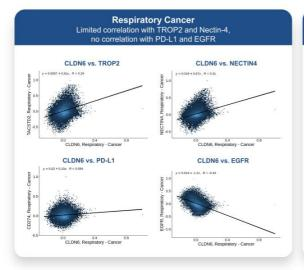
High CLDN6 Associated with a Worsened Prognosis in Cancer Patients

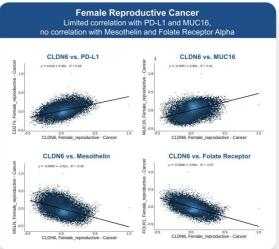


11 Context Therapeutics Inc. - August 2023

1 Kojima, Cancers, 2020 2 Zhang, Front. Cell Dev. Biol., 2021 3 Kohmoto, Gastric Cancer, 2020


CLDN6 Has Limited Overlap with Competing Drug Targets in Solid Tumors






12 Context Therapeutics Inc. - August 2023

Bishop, AnalyzeR [Data Set] Accessed August 1, 2023



Developing a Highly Selective CLDN6 Antibody is Challenging

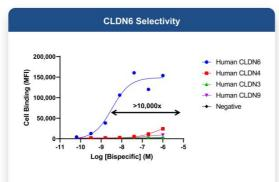


- CLDN6 antigen is conformationally dependent, which limits access to antibody-antigen binding
- Antigen binding region is highly conserved with CLDN3, CLDN4, and CLDN9, making CLDN6selective binding a challenge¹
- CLDN6 selectivity is required to avoid off-target liabilities identified in murine knockout studies with CLDN3 (liver, pancreas)², CLDN4 (kidney, pancreas)³, and CLDN9 (ear, gastrointestinal)⁴

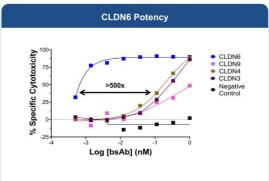
14 Context Therapeutics Inc. - August 2023

1 Screnci, Cancer Res, 2022 2 Tanaka, J Hepatol, 2018 3 Cordat, Physiology, 2019; Li, FEBS Open Bio, 2020 4 Nakano, PLoS Genet, 2009;

CTIM-76 Exhibits Excellent Selectivity and Potency



- CTIM-76 CLDN6 EC50 of 3.41 nM (binding)
- CTIM-76 preferentially binds to CLDN6 over CLDN3/4/9
- CLDN3/4/6/9 were transiently transfected in HEK-293F cells (4:1 Target:GFP)

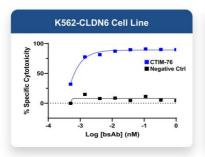


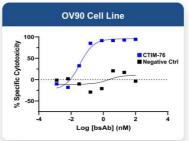
- Potency assay provides a better assessment than binding assays for off-target liabilities associated with CLDN3, CLDN4, or CLDN9
- CTIM-76 CLDN6 EC50 of 0.0004 nM (cytotoxicity)
- CTIM-76 preferentially targets CLDN6, with minimal binding and cytotoxicity against CLDN9-expressing cells

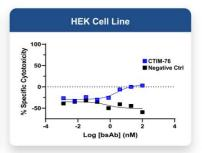
15 Context Therapeutics Inc. - August 2023

CTIM-76 Induces Specific Lysis

CTIM-76 showed potent and specific killing of even those cell lines with very low CLDN6 expression







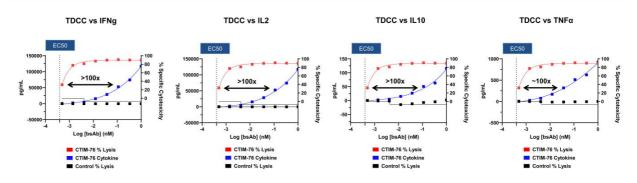
	K562-CLDN6	OV90	HEK	
CLDN6 Expression	High	Medium	Low	
CTIM-76 (EC50)	0.0004 nM	0.049 nM	2.79 nM	

¹⁶ Context Therapeutics Inc. - August 2023

CTIM-76 Exhibits Limited Activation of Free Cytokines

- Data supports potential to dose at levels that promote cancer cell killing but have manageable levels of free cytokine production, thereby potentially reducing the risk of cytokine release syndrome
- Cytokine production evaluated in exogenous (CLDN6-K562) cell line model at 48 hours
- Cytokine production happens well above the concentration of maximal killing (TDCC EC50 = 0.0004 nM)

Comparison of T cell-dependent cellular cytotoxicity (TDCC) to Cytokine Production

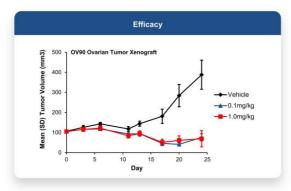


17 Context Therapeutics Inc. - August 2023

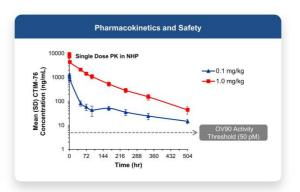
Study Design: K562 cells stably over-expressing CLDN6 and luciferase were co-cultured with human T cells at an E:T ratio of 10:1 for 48 hours. Cytotoxicity was determined by luminescence imaging.

CTIM-76 Preclinical Data

Preliminary efficacy, pharmacokinetics, and safety

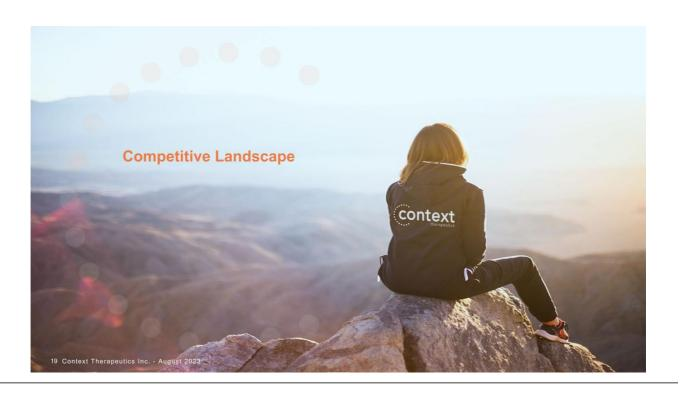


- CTIM-76 effectively engaged systemically administered human PBMC cells to promote significant tumor regression and complete responses in OV90 ovarian xenograft models in mice
- NSG-b2m knockout mice (n=10/arm) engrafted with human PBMCs and bearing advanced subcutaneous OV90 tumor xenografts (~200,000 CLDN6 copies per cell) were treated twice per week with vehicle or CTIM-76
- 18 Context Therapeutics Inc. August 2023



- CTIM-76 in non-GLP studies in non-human primates (NHP):
 - Exhibited linear pharmacokinetics and an extended serum half-life
 - No major CRS-associated clinical symptoms or toxicity
 - Well-tolerated at physiologically relevant doses
 - CLDN3/4-related hepatobiliary effects were generally mild and self-resolved upon second treatment

NSG: NOD scid gamma immunodeficient mice; PBMC: peripheral blood mononuclear cells



CLDN6 Competitive Landscape¹

		Preclinical			Phase 1	
Antibody Drug Conjugate (ADC)	CLI	GEN3 吉凯基因 GB-7008-01 DN6/CLDN9 + MMA	E	TORL-1-23 CLDN6 + MMAE	Daikh Sarilyo DS-9606a CLDN6/CLDN9 + DXd	
Bispecific Antibody	XmAb541 2+1 bsAb CLDN6xCD3	I-MAB BIOPHARMA TJ-C64B 2+2 bsAb CLDN6x41BB	CTIM-76 bsAb CLDN6xCD3	SAIL66 bsAb CLDN6xCD3	BIONTECH BNT142 mRNA encoded BsAb CLDN6xCD3	AMGEN AMG794 BITE CLDN6xCD3
Cell Therapy		astellas Undisclosed CAR-NK			BIONTECH BNT211 CAR-T + CARVac	CLDN6-CAR-NK CAR-NK + IL7

20 Context Therapeutics Inc. - August 2023

1 Analysis based on current understanding of publicly available information compiled as of August 1, 2023

Phase 1 Data Presented by BioNTech and TORL Biotherapeutics at ASCO 2023

CLDN6 programs differentiated by product category, selectivity, potency, and manufacturability

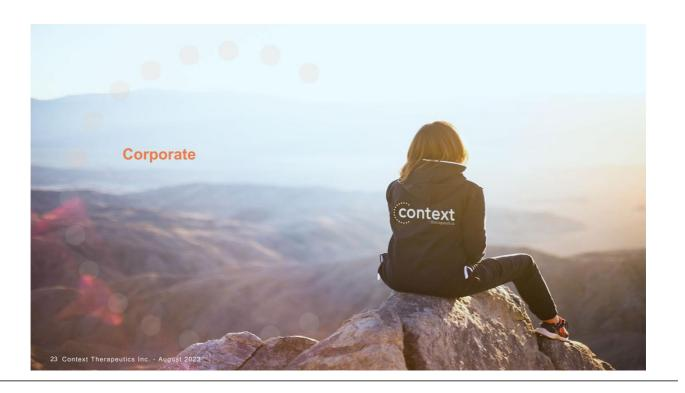
	CTIM-76	BNT211	TORL-1-23	
Category	T cell Engager	CAR-T + CARVac	ADC	
Mechanism of Action	T cell activation and recruitment to CLDN6+ tumor	Ex vivo T cell activation and recruitment to CLDN6+ tumor with CLDN6 antigen primer to enhance T cell persistence	Preclinical data suggests activity driven by a mix of ADCC-mediated and ADC bystander effect	
Side Effects	n/a (preclinical)	Liver enzyme elevations, CRS	Alopecia, anemia, neuropathy, pneumonia	
Selectivity		0		
Potency				
Manufacturability				

21 Context Therapeutics Inc. - August 2023

Comparison based on publicly available information and represents a non-head-to-head summary comparison Analysis based on current understanding of publicly available information compiled as of August 1, 2023

Phase 1 Data Presented by BioNTech and TORL Biotherapeutics at ASCO 2023

	BNT211 ¹	TORL-1-23 ²
Cutoff Date	March 10, 2023	May 3, 2023
Patients (n)	19 (17 evaluable)	25
Median Prior Treatments, n (range)	4 (2-9)	5 (1-10)
ORR, n (%)	Overall: (7/17) 41% Dose Level 0 or 1: 11% (1/9) Dose Level 2: 75% (6/8) Ovarian DL2: 80% (4/5)	Overall: 7/25 (28%) Ovarian: 6/19 (32%) Ovarian, 2.4mg/kg: 3/4 (75%)
SAE	Grade 3: sepsis (1 pt)	Grade 4: lymphocytopenia (1 pt) Grade 5: pneumonia (1 pt)
Treatment-Related AEs	Liver enzyme elevations	Alopecia Anemia Neuropathy Pneumonia



Experienced Leadership Team



Martin Lehr CEO and Director

Tarek Sahmoud, MD, PhD Chief Medical Officer



Galera

Shire

MERCK

€ H3

Jennifer Minai, CPA Chief Financial Officer



















Our management team is supported by a Board with strong public company operating and governance experience

experience

Focus on Execution

Kisqali, Arimidex, and Afinitor

Experienced team with deep oncology

Our CMO led the clinical development of multiple blockbuster drugs including

24 Context Therapeutics Inc. - August 2023

Investment Highlights (Nasdaq: CNTX)





Solid Tumors



High-Value Target

Claudin 6



Near-Term Milestones

Anticipated Q1 2024 IND filing



Strong Team

Deep Domain Experience, Track Record of Success



Financial Strength

Expected Cash Runway into late 2024

25 Context Therapeutics Inc. - August 2023

