

Filed pursuant to Rule 433 of the Securities Act of 1933 Issuer Free Writing Prospectus dated September 29, 2021 Relating to the Preliminary Prospectus dated September 29, 2021 Registration Statement File No. 333-256572

Advancing Medicines For Female Cancers

Context Therapeutics Inc.

Forward Looking Statement

Except for statements of historical fact, any information contained in this presentation may be a forward-looking statement that reflects the Company's current views about future events and are subject to risks, uncertainties, assumptions and changes in circumstances that may cause events or the Company's actual activities or results to differ significantly from those expressed in any forward-looking statement. In some cases, you can identify forward-looking statements by terminology such as "may", "will", "should", "plan", "predict", "expect," "estimate," "anticipate," "intend," "goal," "strategy," "believe," "could", "would", "potential", "project", "continue" and similar expressions and variations thereof.

Forward-looking statements may include statements regarding the Company's business strategy, cash flows and funding status, potential growth opportunities, clinical development activities, the timing and results of preclinical research, clinical trials and potential regulatory approval and commercialization of product candidates.

Although the Company believes that the expectations reflected in such forward-looking statements are reasonable, the Company cannot guarantee future events, results, actions, levels of activity, performance or achievements.

2 Nasdaq: CNTX

These forward-looking statements are subject to a number of risks, uncertainties and assumptions, including those described under the heading "Risk Factors" in documents the Company has filed with the SEC. These forward-looking statements speak only as of the date of this presentation and the Company undertakes no obligation to revise or update any forward-looking statements to reflect events or circumstances after the date hereof.

Certain information contained in this presentation may be derived from information provided by industry sources. The Company believes such information is accurate and that the sources from which it has been obtained are reliable. However, the Company cannot guarantee the accuracy of, and has not independently verified, such information.

Trademarks: The trademarks included herein are the property of the owners thereof and are used for reference purposes only. Such use should not be construed as an endorsement of such products.



Free Writing Prospectus

This Presentation is not an offer to sell, and is not seeking an offer to buy, any securities of Context Therapeutics Inc. (the "Company", or "we," "us, or "our"). The Company's securities may only be sold pursuant to an effective registration statement filed with the Securities and Exchange Commission (the "SEC").

The Company has filed with the SEC a registration statement (File No. 333-256572) including a preliminary prospectus for the offering to which this presentation relates, but such registration statement has not been declared effective.

Before you invest, you should read the preliminary prospectus in that registration statement, including the "Risk Factors" set forth therein, and the documents filed as exhibits to the registration statement for more complete information about the Company and the offering. You may access these documents for free by visiting EDGAR on the SEC website at www.sec.gov. This presentation shall not constitute an offer to sell or the solicitation of an offer to buy these securities, nor shall there be any sale of these securities in any state or jurisdiction in which such offer, solicitation or sale would be unlawful prior to registration or qualification under the securities laws of any such state or jurisdiction.

Copies of the preliminary prospectus may be obtained for free by visiting EDGAR on the SEC web site at www.sec.gov or by contacting ThinkEquity LLC, 17 State Street, 22nd Floor, New York, NY 10004, by telephone at (877) 436-3673 or by email at prospectus@think-equity.com.



Offering Summary

Issuer	Context Therapeutics Inc.
Listing	CNTX (NASDAQ Capital Markets)
Proposed Aggregate Offering ⁽¹⁾	\$19,500,000
Price Range	\$12.00-\$14.00 per share
Shares Offered	1,500,000
Pre-IPO Common Shares Outstanding as converted ⁽²⁾	5,437,190
Use of Proceeds	Advancing clinical development of ONA-XR, our lead PR antagonist for PR+ solid tumors, preclinical advancement of Claudin 6 bispecific, R&D working capital, general corporate
Sole Book-Runner	ThinkEquity

Anticipated gross proceeds are assuming a \$13.00 initial public offering price, which is the midpoint of the range included on the cover page of the preliminary prospectus and the sale of 1,500,000 shares of common stock (2) Common stock share total is as of September 1, 2021, after giving pro forma affect to the conversion of all outstanding shares of preferred stock and the conversion of certain warrants immediately prior to the completion of the initial public offering.



Context Therapeutics Highlights

Our Focus	\rightarrow Women's oncology	
Lead Asset: ONA-XR	 → Onapristone extended release (ONA-XR) → ONA-XR is a full progesterone receptor (PR) antagonist → PR oncogenic signaling associated with breast, ovarian, and endometrial cancer 	
Focus on Execution	 → ONA-XR in multiple clinical trials: Three Phase 2 trials One Phase 1b/2 trial Two Phase 0 biomarker studies 	
Path Forward	 Ard → ONA-XR has been administered in over 128 subjects-to-date Appears to be well tolerated, which supports continued development Designed to potentially enhance current therapies and reduce resistance to antiestrogen therapy Straightforward clinical development plan 	

5 Nasdaq: CNTX

Executive Summary

Progesterone Receptors Antagonism: Ready for Prime Time



ONA-XR is an opportunity to realize the potential of progesterone receptor antagonists in oncology

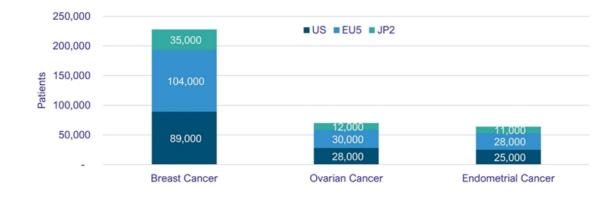


(÷.....

Market Opportunity for Lead Program (ONA-XR)

- · We target large, underserved markets
- · Within the G7 countries, over 355,000 patients are living with metastatic breast, ovarian, or endometrial cancer
- · Based upon published data, up to 70% of these patients are potentially eligible for ONA-XR treatment

Prevalence of Metastatic Female Hormone-Driven Cancers in G7 Countries (EU5, Japan, US)

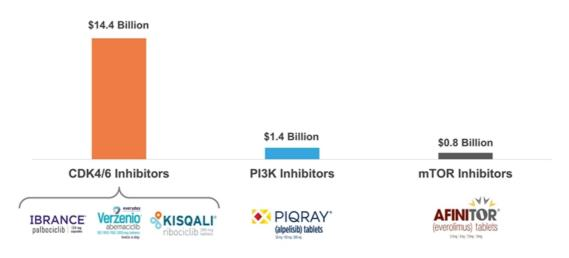


7 Nasdaq: CNTX

*Source: secondary epidemiologic estimates, 2020 estimates

Recent Drug Launches

- · Since 2012, there have been 5 major drug approvals, as shown below, for hormone-dependent breast cancer
- We believe that ONA-XR will be additive or synergistic with these recently approved drugs, leading to a billiondollar plus peak sales potential



Highest projected or historical annual peak sales for currently marketed products in breast cancer; includes historical years for drug classes with generic competition; based on data from EvaluatePharma as of July 2020

Focus on Execution

- ٠ We believe that clinical development of ONA-XR is primarily a function of exacting clinical execution
- Context has an experienced ٠ management team
- Our CMO led the clinical development ٠ of multiple blockbuster drugs for female cancers, including Kisqali, Arimidex, and Afinitor
- Our management team is supported ٠ by a Board with strong public company operating and governance experience

9 Nasdaq: CNTX

Management



Braesidia Cure OSAGE



- Independent Director, Praesidia Biologics
- · Director, CureDuchenne Ventures · Senior Associate, Osage University Partners



Bill Rencher, PhD Head of CMC and Regulatory

- President, Drug Development Solutions
 LLC
- · Senior Director, Fulcrum Pharma Dev Director, CONRAD Program
- · Assoc. Director, Schering Plough



Tarek Sahmoud, MD, PhD Chief Medical Officer

- President, OncoStrategy LLC CMO, H3 Biomedicines
- SVP, Celgene
 SVP, Novartis Oncology



Eileen Kittrick, CPA

- · Controller, Genova Group
- · Sr Dir, Siegfried Group
- · Auditor, Lindquist & Joyce



C CEPTARIS CEPTION

Evan Dick, PhD SVP R&D

- · SVP, Aclaris Therapeutics
- · SVP, Ralexar Therapeutics
- SVP, Ceptaris Therapeutics SVP, Ception Therapeutics





- Deputy GC, OptiNose · Associate GC, Teva
- · Associate, Reed Smith



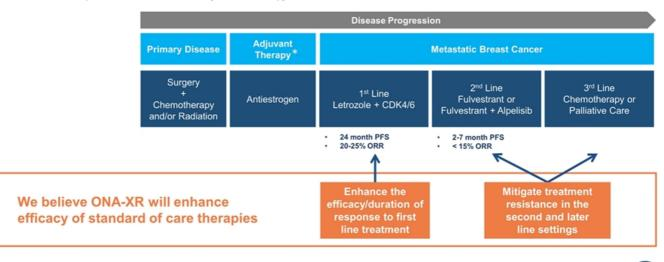


ONA-XR



ONA-XR is Being Developed to Enhance SOC Efficacy in Hormone-dependent Breast Cancer

- The current standard of care (SOC) for primary, hormone-dependent breast cancer (ER+,PR+,HER2-) is antiestrogen therapy
- The current 1st line SOC treatment for metastatic breast cancer is antiestrogen therapy plus a CDK4/6 inhibitor1
- Current therapeutic options are limited for patients whose disease continues to progress after 1st line therapy²
- ONA-XR has the potential to enhance the efficacy of 1st line therapy, as well as that of 2nd line and later line treatments



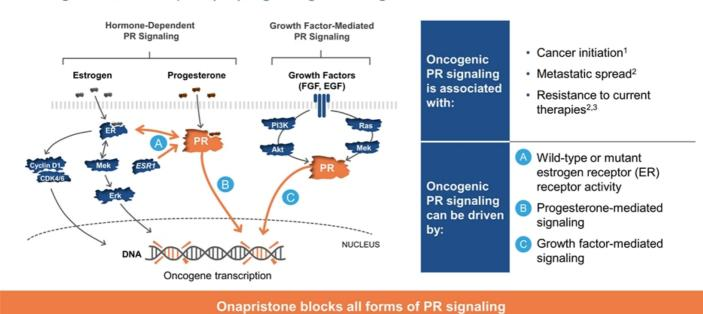
11 Nasdaq: CNTX

 Adjuvant therapy is therapy that is given in addition to the primary or initial therapy to maximize its effectiveness.

¹ Rugo, JCO, 2016 ² Clarke, Mol and Cell Endo, 2015

ONA-XR

Progesterone Receptor (PR) Signaling is Oncogenic



12 Nasdaq: CNTX

¹ Knutson, J Hem Onc, 2017 ² Dwyer, Metastasis, 2021 ³ Lopez-Knowles, BJC, 2018

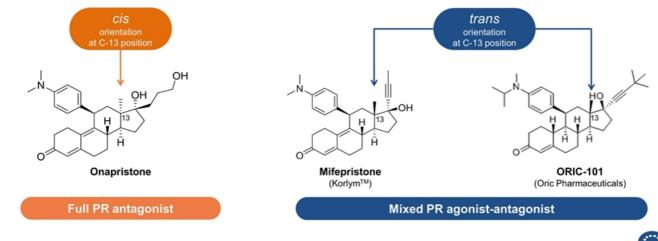


Stereochemical Basis of Onapristone's Full PR Antagonism

- ightarrow Onapristone is the only full PR antagonist (PRA) from among all clinically evaluated PRAs
 - · Full PR antagonism means it exhibits no PR agonist activity

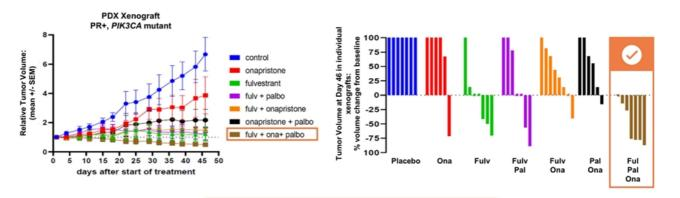
→ Onapristone's full PRA activity is attributed, in part, to a unique spatial orientation or "stereochemistry"

• The methyl group at the C-13 position is in a cis orientation for ONA compared to a trans orientation for all other drugs in its class



Patient-Derived Xenograft Data

Addition of onapristone to standard of care drugs enhanced tumor regression



Triplet treatment: fulvestrant, onapristone, palbociclib

- → Onapristone, in triplet with standard of care drugs, produced a statistically significant enhancement of tumor regression compared to monotherapy and combination arms
- → Patient-derived xenograft (PDX) data supports the clinical evaluation of ONA-XR in combination with CDK4/6 inhibitors plus antiestrogen therapy

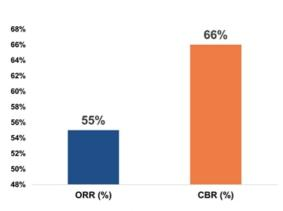
14 Nasdaq: CNTX

 $\label{eq:margoni} \begin{array}{l} Maragoni \mbox{ et al, Unpublished, 2021} \\ Ona = onapristone; \mbox{ Fulv = fulvestrant; Pal = Palbociclib} \\ Relative tumor volume = 100(V_{\Gamma} V_{i}) V_{i} \mbox{ where } V_{i} = initial tumor volume and V_{f} = final tumor volume \\ \end{array}$



Promising Evidence of Clinical Efficacy as a First-Line Rx in Breast Cancer





overall response rate (ORR) and clinical benefit rate (CBR) in locally advanced or metastatic breast cancer $^{\rm 1}$

15 Nasdaq: CNTX

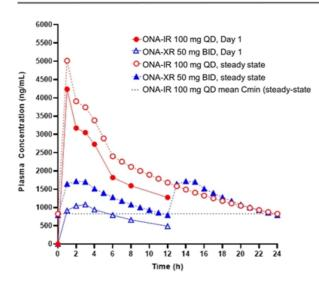
- → Onapristone in an immediate release formulation (ONA-IR) had a meaningful impact on treatment of hormone-dependent breast cancer
- → In 1999, Robertson et al reported that ONA-IR showed promising efficacy as a first line therapy for localized or metastatic breast cancer, but with "...transient liver function test abnormalities"¹
- → ONA-XR was designed to minimize liver function test abnormalities and enable onapristone to be evaluated again, for efficacy/safety in hormonedependent cancers

¹ Robertson, Eur J Cancer, 1999 ORR = overall response rate; CBR = clinical benefit rate



ONA-XR Was Designed to Improve Therapeutic Window of ONA-IR

ONA-XR versus ONA-IR: plasma onapristone concentrations at Day 1 and at steady-state¹



16 Nasdaq: CNTX

- $\rightarrow\,$ PK dataset enabled a direct comparison between C_{max} and steady-state trough concentrations (C_min-ss) ONA-IR 100mg QD and ONA-XR 50mg BID
- $\rightarrow\,$ Dosing with ONA-XR resulted in a steady-state $\rm C_{max}$ almost 3X lower than for ONA-IR
- $\rightarrow\,$ Steady-state $\rm C_{min}$ was similar for both onapristone formulations



Compared to ONA-IR, ONA-XR has:

- Lower peak drug concentration (C_{max}) to improve tolerability
- Similar trough drug concentration (C_{min}) to maintain target coverage and efficacy

¹ Lewis, Drug Safety, July 2020

ONA-XR Evaluation in Breast Cancer Trials

Treatment Line	Context Trial	Trial Status		Estimated Patients (US)*	Standard of Care (SOC)	Medical Need
Adjuvant (after primary disease treatment)	Window of Opportunity ¹	Enrollment Completed; Presentation Q4 2021	-	>>250,000	Antiestrogen	Enhance antiestrogen potency; decrease progression to TNBC
First-Line Metastatic	1L ER+,PR+,HER2- (ctDNA ^{high}) ²	Enrolling Patients	-	75,000	Antiestrogen + CDK4/6i	Identify and treat 20% of patients who are at high risk of early relapse
Second / Third Line Metastatic	2L/3L ER+,PR+,HER2- (post-CDK4/6i) ³	Enrolling Patients	-	35,000	Fulvestrant or Fulvestrant + PI3Ka	Weak tumor response to current SOC

Our breast cancer trials build upon positive Phase 1-2 data from ONA-IR trials

17 Nasdaq: CNTX

(1) NCT04142892; (2) NCT04872608; (3) NCT04738292 *Source: secondary epidemiologic estimates, 2020 estimates

ONA-XR Evaluation in Gynecologic Trials

Cancer	Context Trial	Trial Status		Estimated Patients (US)*	Standard of Care (SOC)	Medical Need
Recurrent Endometrial	Combination with Anastrozole in PR+ patients ¹	Enrolling Patients	-	25,000	Lenvima + Keytruda	Limited treatment options after recurrence
Recurrent Granulosa Cell Tumor of Ovary	Combination with Anastrozole in PR+ patients ²	Monotherapy Phase Complete; Combination Study Enrolling Patients		5,000	Physician's Choice	No FDA approved products in recurrent setting

Focused on gynecologic malignancies where PR is a known driver

18 Nasdaq: CNTX

(1) NCT04719273; (2) NCT03909152

Granulosa Cell Tumor (GCT) of Ovary: A White Space Opportunity

GCT of Ovary are Rare Tumors

- Estimated 5,000 patients with recurrent disease in US³
- Almost 100% are progesterone receptor (PR) positive^{1,2}

Current Treatment Options are Limited

- Primary treatment is cytoreductive surgery and platinum-based chemotherapy³
- No FDA approved treatments for recurrent GCT³
- Antiestrogen use is common, but rarely results in tumor shrinkage⁴

Program Status and Next Steps

- Completed enrollment of late line patients with ONA-XR monotherapy (n = 14 patients)
- Ongoing treatment of early line patients with ONA-XR plus antiestrogen therapy (n = 25 patients)

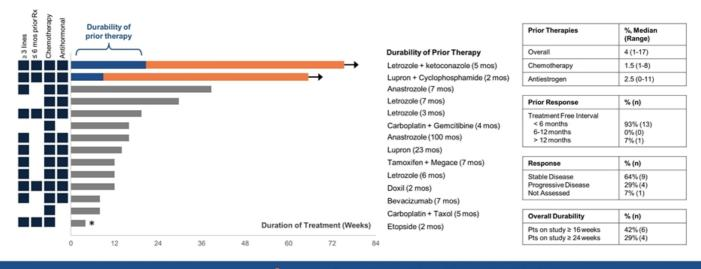
Context has the only open clinical trial in the United States

19 Nasdaq: CNTX

¹Puechl, Gynecol. Oncol., 2019 ³Farinola, Int. J. Gynecol. Pathol., 2007 ²Schumer, Gynecol. Oncol., 2003 ⁴Banerjee, JCO, 2018



ONA-XR in Late Line Granulosa Cell Tumors of the Ovary



Late line data supports evaluating ONA-XR earlier in patient treatment

- \rightarrow Two patients remain on therapy with stable disease
 - → 64% of patients had stable disease
 - → Excellent safety and tolerability
 - .

20 Nasdaq: CNTX

* Progression due to disease-related AE Data Cutoff August 2, 2021

(:....

Summary

ONA-XR	 ONA-XR is the only full progesterone receptor (PR) antagonist in clinical development Clinical activity established with ONA-IR, new data emerging with ONA-XR ONA-XR has superior safety profile to ONA-IR IP protection through at least 2034
Market Opportunity	Hormone-dependent cancer (breast, ovarian, endometrial) are large and growing markets
opportunity	Progesterone receptor antagonism (PRA) represents a new approach
	PRA may be used alone or in combination to enhance the efficacy/durability of therapeutics used as the standard of care
Value	These Direct Orbits
Creation	Three Phase 2 trials
	One Phase 1b/2 trial
40	Two Phase 0 biomarker trials
1	Incorporation of ctDNA for an early read on clinical response to ONA-XR
Needee: ONTY	6
lasdaq: CNTX	



Claudin 6 Program



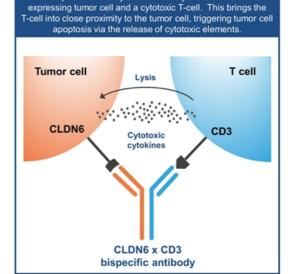
CLDN6 x CD3 Bispecific Antibody

- Claudin-6 (CLDN6) is an oncofetal protein expressed in several tumor types, but NOT in normal adult tissues
- Claudin-6 is expressed in ovarian, endometrial, lung, and gastric cancers
- · Target selectivity is a challenge and a differentiator in the field
 - CLDN6 is structurally similar to CLDN9, differing by only 3 amino acids in the extracellular domain
 - Target selectivity is paramount, because CLDN9 is required for normal hearing and maintenance of the gut^{1,2}

· Precedent for targeting a claudin-family oncofetal protein

- CLDN18.2 is, like CLDN6, a oncofetal protein. In adults, CLDN18.2 is expressed in gastric and pancreatic adenocarcinomas, but otherwise limited to the epithelium of the stomach
- Strong results treating gastric cancers with naked anti-CLDN18.2, as well as CLDN18.2-based bispecific antibodies has led to an expansion to 24 clinical trials
- The technical principles for targeting CLDN6 are very similar to those for targeting CLDN18.2

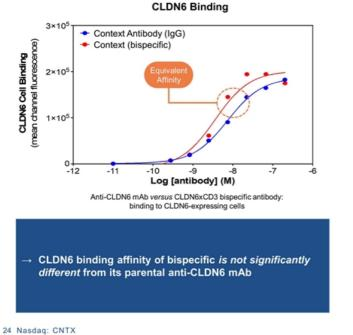
23 Nasdaq: CNTX

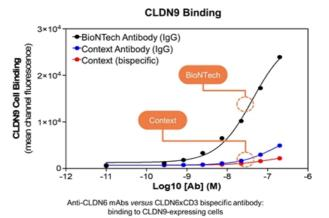


The bispecific antibody simultaneously binds to a CLDN6-

¹ Sineni, Hum Genet, 2019 ² Vecchio, PNAS, 2019

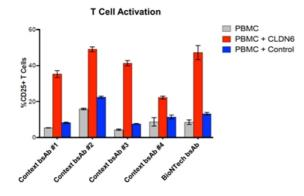
CLDN6 x CD3 Bispecific Retains Selectivity of Parental mAb





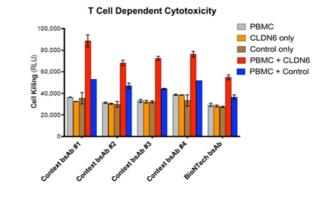
- CLDN9 binding of Context bispecific is not significantly different from that of its parent anti-CLDN6 mAb
- BioNTech mAb shows higher CLDN9 binding than either the parent Context mAb or the Context bispecific antibody

Context Bispecifics Activate T Cells Against CLDN6+ Cells



· Context bispecifics activate T-cells as determined by T-cell expression of CD25

- Background activation (PBMCs alone) is not significantly different from PBMCs plus a control bispecific
- Significant activation is seen in the presence of PBMCs plus either Context CLDN6xCD3 bispecifics or the BioNTech bispecific (red bars)



- · Context bispecifics drive T-cell dependent cytotoxicity
- Background cytotoxicity (PBMCs alone) is not significantly different from the several controls
- Significant cytotoxicity is seen in the presence of PBMCs plus either Context CLDN6xCD3 bispecifics or the BioNTech bispecific (red bars)

Context CLDN6-selective bispecifics induce T-cell activation and T-cell mediated cytotoxicity against CLDN6-expressing cells

25 Nasdaq: CNTX

Study Design: formats all contain same CD3 arms; activity measured after 72 hours



Competitive Landscape/Advantage

- · Context anti-CLDN6 binding is at least 10x more selective vs. CLDN9 than competitive anti-CLDN6 mAbs and bispecifics
- · CLDN6:CLDN9 binding selectivity is a critical safety factor for CLDN6-targeted bispecific antibodies

	Context	Xencor	BioNTech
Program	Confidential	Confidential	BNT211 BNT142
Antibody Format	CLDN6xCD3 Bispecific	CLDN6xCD3 Bispecific	CLDN6 CAR-T, CLDN6xCD3 (bi(sFc))
Stage	Preclinical	Preclinical	Phase 1, Phase 1
Status	Active	Active	Active ²
Selectivity CLDN6:9	>100x	10x ¹	7x

The Company has performed head-to-head in vitro studies comparing BioNTech CLDN6 monoclonal antibodies. These antibodies were derived from publicly available reports published independent of the Company and may differ in material ways from the actual antibody that is in development.

26 Nasdaq: CNTX

(1) Faber et al., Proceedings: AACR Annual Meeting 2021; April 9-14, 2021 (2) BNT211: NCT04503278; BNT142 Ph 1 initiation 2H 2021 (ref: BioNTech Corp Presentation June 1, 2021)



Summary



Claudin-6 is a tumor-specific protein in adults



Integrating Claudin-6 binding with the CD3 T-cell engager couples immunotherapy to tumor specific targeting



Opportunity to be 1st/2nd in market based on current competition



Entering IND-enabling studies in 2022





Corporate



Pipeline

Cancer	Clinical Indication	Research Phase 1	Phase 2	Phase 3	Upcoming Milestones	FDA Fast Track
ONA-XR (PR a	ntagonist) ¹					
Breast	1L ER+,PR+,HER2- ctDNA ^{high}	Phase 1b/2 Trial			First patient Q3 2021Phase 1b data 1H 2022	
Cancer	2L/3L ER+,PR+,HER2- Post-CDK4/6 inhibitor	Phase 2 Trial			First patient Q3 2021Preliminary data 2H 2022	
Ovarian Cancer	Recurrent PR+ Granulosa Cell	Phase 2 Trial			Preliminary data Mid 2022	\oslash
Endometrial Cancer	Recurrent PR+ Endometrioid	Phase 2 Trial			Preliminary data 2H 2022	
CLDN6xCD3 b	ispecific antibody					
	Ovarian & Endometrial Cancer				IND enabling studies 2022	
29 Nasdaq: CN	ітх			(1) Tyligand Bi	osciences Ltd licensed rights to ONA-XR in China, Hi	K, Macau

Anticipated Use of Proceeds: \$15.9 million⁽¹⁾

	Activity	Description	Capital Allocation ⁽²⁾
	Clinical Development	ONA-XR development, including our three ongoing Phase 2 trials and our ongoing Phase 1b/2 trial	~\$7.4 million
X	Preclinical Development	CLDN6xCD3 bsAb development	~3.5 million
() () () () () () () () () () () () () (General Corporate and Working Capital	Corporate expenses	~\$5.0 million

(1) Anticipated net proceeds are assuming a \$13.00 initial public offering price, which is the midpoint of the price range included on the cover page of the preliminary prospectus and the sale of 1,500,00 shares of common stock, after deducting underwriting discounts and commissions and estimated offering expenses payable by us.

(2) Our expected use of gross proceeds represents our intentions based upon our current plans and business conditions. However, we cannot predict with certainty all of the particular uses for the net proceeds or the amounts that we will actually spend on the uses set forth above.



Upcoming Milestones

Q3 2021	Q4 2021	1H 2022	2H 2022
			•
Q3 2021	Q4 2021	1H 2022	2H 2022
			•

Cap Table

Capitalization Common Stock ⁽¹⁾	5,437,190
Options ⁽²⁾	436,437
Fully Diluted Common	5,873,627

Valuation

Valuation drivers are:

ONA-XR Multiple Phase 2 trial readouts

Claudin 6 Precision medicine meets immunotherapy

Business Development Opportunistic pipeline expansion

Experienced Team

Multiple FDA approvals in female cancers



Common stock share total is as of September 1, 2021, after giving pro forma effect to the conversion of all outstanding shares of preferred stock and the conversion of certain warrants immediately prior to the completion of the initial public offering.
 Shares of common stock subject to options is as of September 1, 2021. The weighted average exercise of such option is \$2.69 per share.

Investment Highlights

Large Unmet Need	6	Female Cancers
High Value Targets		Progesterone Receptor and Claudin 6
Lead Product Candidate		ONA-XR Being Evaluated in Multiple Phase 2 Trials
Strong Team	**	Deep Domain Experience, Track Record of Success
Near-Term Milestones		Multiple Data Readouts in 2022

33 Nasdaq: CNTX



Advancing Medicines for Female Cancers

© CONTEXT THERAPEUTICS 202

lasdaq: CNTX

34



Appendix



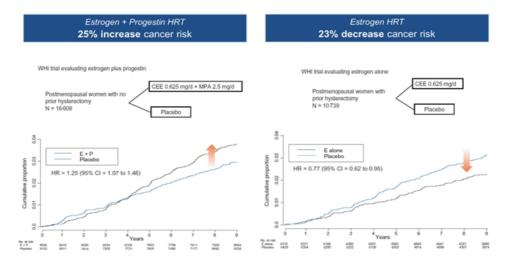
Abbreviations

AR	Androgen Receptor
ctDNA	Circulating tumor DNA
ER	Estrogen receptor
ESR1	Estrogen receptor 1 gene
Ful	Fulvestrant
GR	Glucocorticoid Receptor
МАРК	Mitogen activated protein kinase
mBCa	Metastatic breast cancer
ONA-IR	Onapristone immediate release
ONA-XR	Onapristone extended release
ORR	Overall response rate
PFS	Progression free survival
PR	Progesterone receptor
PR+	Progesterone receptor positive
SERD	Selective estrogen receptor degrader
SoC	Standard of Care
wт	Wild type

36 Nasdaq: CNTX

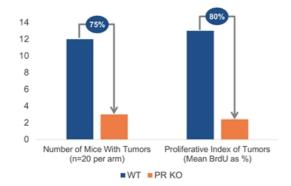
Epidemiologic Evidence: Progesterone Increases Breast Cancer Risk

Progesterone promotes oncogenic progression and maintenance of stem cells, creating a reservoir of pre-malignant cells to seed metastasis. Initial evidence for this tumorigenic role is derived from longitudinal studies of the use of hormone replacement therapy in menopausal women. These studies determined that estrogen was correlated with a 23% decrease in cancer risk, whereas progesterone was correlated with a 25% increase in cancer risk (Horwitz 2008, Anderson 2012). The conclusion of this finding is that blocking progesterone function via anti-progestin therapy may be beneficial in cancer patients.

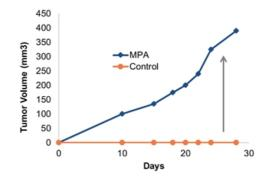


Role of Progesterone in Cancer

Target Validation: In Vivo Models



Progesterone Receptor Knockout (PR KO) Inhibits Tumors Carcinogen treated, 7,12 dimethylbenz(a)anthracene (DMBA), pituitary-isografted mice, there was a marked reduction in mammary tumor incidence at week 44 in PRKO mice as compared with isogenic wild types (WT). (Adapted from Lydon)



Progesterone Stimulates Tumors Progestin-induced mammary carcinomas were subcutaneously transplanted into the flank of female BALB/c mice treated or non-treated with synthetic progesterone - medroxyprogesterone acetate (MPA). (Adapted from Lanari)

Progesterone Receptor Regulates Tumor Growth

38 Nasdaq: CNTX

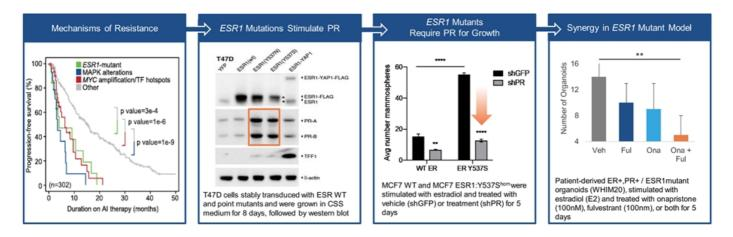
Lydon, Cancer Research, 1999 Lanari, Endocrine-Related Cancer, 2009



.....

ONA-XR Active in Hard-to-Treat ESR1 Mutations

- 20-35% of ER+,PR+,HER2- metastatic breast tumors are ESR1 mutated (hyperactive estrogen receptor) ^{1,2}
- Estrogen receptor mutations are associated with resistance to anti-estrogen + CDK4/6i therapy^{1,2}
- ESR1 mutations stimulate PR expression and induce PR activity³



¹ ESR1 Mut: Bartels, Mod Path, 2018; Lopez-Knowles, BJC, 2018
² MAPK: Razavi, Cancer Cell, 2018; de Leeuw, Clin Cancer Res, 2018
³ PR Activity: Lopez-Knowles, BJC, 2018; Li, Cell Reports, 2013

Onapristone Clinical Experience

Antiprogestin	Stage	Patients (n)	Clinical Indication	Prior Treatments Median (Range)	Biomarker	Data	Reference
Onapristone IR (100mg QD)	Phase 2	19	Breast Cancer Locally Advanced or Metastatic	Hormone naïve		56% ORR, 17.5-month DoR 67% CBR 14.0 month PFS	Robertson 1999
Onapristone IR (100mg QD)	Phase 2	101	Breast Cancer Metastatic	1 (1-2)		10% ORR 48% CBR 4.0 month PFS	Jonat 2002
Onapristone XR (50mg BID)	Phase 2	14	Granulosa Cell Tumor of Ovary Metastatic	4 (2-17)	PR+	*57% DCR *21% 6-month PFS	Ongoing
Onapristone IR (10 - 50mg BID) ±Abiraterone	Phase 1b/2	36	Castrate Resistant Prostate Cancer Active progression on Abiraterone	2 (1-4)	PR+	ONA-XR (10-50 mg) 2.8 month PFS ONA-XR (50 mg) + Abiraterone 4.4 month PFS	Jayaram 2017
Onapristone XR (10 - 50mg BID)	Phase 1	20	Breast Cancer Metastatic	9 (2-14)	PR+	25% DCR 15% 6-month PFS	Cottu 2018
Onapristone XR (10 - 50mg BID)	Phase 1	13	Ovarian Cancer Metastatic	4 (2-10)	PR+	8% ORR 31% 6-month PFS	Cottu 2018

40 Nasdaq: CNTX

• = immature data IR = immediate release; XR = extended release

ONA-XR: Summary of Cumulative Serious Adverse Events*

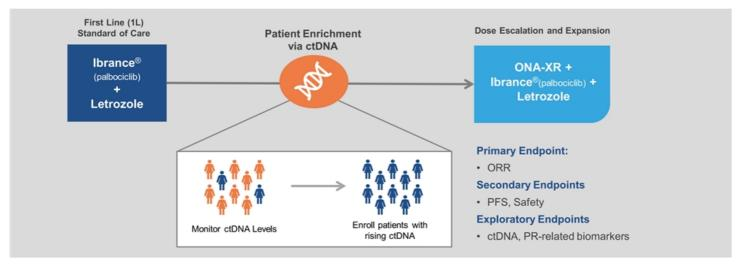
System Organ Class Preferred Term	Overall (N=128) n (%)	10mg BID (N=16) n (%)	20mg BID (N=18) n (%)	30mg BID (N≈15) n (%)	40mg BID (N=14) n (%)	50mg BID (N=47) n (%)*	100mg QD (N=6) n (%)
Any Serious TEAE	34 (27)	7 (44)	7 (39)	6 (40)	3 (21)	9 (19)	1 (17)
Ascites	2 (2)	0	0	0	1 (7)	1 (2)	0
Vomiting	2 (2)	0	1 (6)	1 (7)	0	0	0
Chest pain	2 (2)	0	1 (6)	0	1 (7)	0	0
Pneumonia	2 (2)	0	0	2 (13)	0	0	0
Femur fracture	2 (2)	0	0	1 (7)	0	1 (2)	0
Anemia	1 (1)	0	0	0	0	0	1 (17)
Atrial fibrillation	1 (1)	0	0	0	0	1 (2)	0
Syncope	1 (1)	0	0	0	0	1 (2)	0
Retinal artery occlusion	1 (1)	0	1 (6)	0	0	0	0
Abdominal pain upper	1 (1)	1 (6)	0	0	0	0	0
Upper gastrointestinal hemorrhage	1 (1)	0	0	1 (7)	0	0	0
Volvulus	1 (1)	0	0	0	0	1 (2)	0
Death	1 (1)	0	0	0	0	1 (2)	0
Pyrexia	1 (1)	0	1 (6)	0	0	0	0
Portal vein thrombosis	1 (1)	1 (6)	0	0	0	0	0
Abdominal wall abscess	1 (1)	1 (6)	0	0	0	0	0
Post procedural cellulitis	1 (1)	0	0	0	1 (7)	0	0
Pyelonephritis	1 (1)	0	0	0	0	0	1 (17)
Sepsis	1 (1)	0	0	0	0	1 (2)	0
Aspartate aminotransferase increased	1 (1)	1 (6)	0	0	0	0	0
Hypercalcaemia	1 (1)	0	0	0	1 (7)	0	0
Hyperkalaemia	1 (1)	0	0	0	1 (7)	0	0
Hyponatraemia	1 (1)	0	0	0	1 (7)	0	0
Hydronephrosis	1 (1)	0	0	0	0	0	1 (17)
Urinary retention	1 (1)	0	0	1 (7)	0	0	0

41 Nasdaq: CNTX

* As of Dec 31, 2020

First Line Metastatic Breast Cancer¹

Phase 1b/2 Adaptive Trial utilizing ctDNA for Selection of Patients Who Are at High Risk of Early Relapse



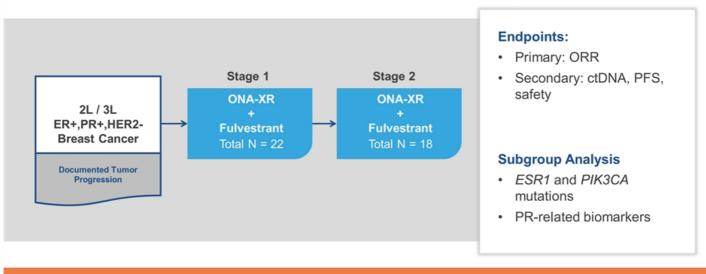
Potential Whitespace Opportunity Within 1L HR+, HER2- mBCa

42 Nasdaq: CNTX

1NCT04872608

Second / Third Line Metastatic Breast Cancer¹

Phase 2 Trial Evaluating Complete Hormone Blockade in Women Who Progressed on Prior Therapy in the Metastatic Setting



Intended to Establish Combination Synergy After Failure of CDK4/6 and/or PI3Ka Inhibitors

43 Nasdaq: CNTX

1NCT04738292

Pharmacodynamic Studies

Study		Target Deliverables
8	¹ Radiolabeled Progesterone (¹⁸ F-FFNP PET) Uptake in Tumors	 Target engagement Confirmation of recommended phase 2 dose (RP2D) Drug distribution
Q	² Window of Opportunity in primary breast cancer	On-target drug effects

Studies Seek to Confirm Target Engagement and On-target Drug Effects

44 Nasdaq: CNTX

1 NCT04738292; 2 NCT04142892

Partnerships

